## OFFENDERS IN NEW JERSEY CORRECTIONAL INSTITUTIONS ON JANUARY 2, 2013, BY BASE OFFENSE

In these tabulations, the base offense is the most serious offense at the time of admission. These figures reflect base or controlling offenses at admission only and do not include any offenses in addition to the base offense in the case of multiple sentences at admission. Additional sentences imposed following initial admission to the state correctional system are not included in these data.

- Violent offenses include homicide, sexual assault, aggravated and simple assault, robbery, kidnapping, other sex offenses and other person offenses (i.e. terroristic threats, coercion, larceny from a person, death by auto and negligent manslaughter).
- Property offenses include burglary, arson, theft, forgery, embezzlement, and receiving / possessing stolen property.
- Public policy offenses include racketeering, gambling, corruption, perjury, escape, bail jumping, juvenile and family related offenses, and conspiracy.
- Weapons offenses include weapon possession and operation.
- Drug violations include distribution, manufacture, possession, and use of drugs. Virtually all drug offenses are for sale and distribution rather than for mere possession.

#### OFFENDERS IN CORRECTIONAL INSTITUTIONS BY BASE OFFENSE

Base Offense	Total		Male Offenders in Other Facilities		Youth Complex		ADTC		Edna Mahan		*Halfway Houses, County Jails, St. Francis	
	#	%	#	%	#	%	#	%	#	<b>%</b>	#	%
TOTAL OFFENDERS	23,123	100%	15,039	100%	3,873	100%	611	100%	783	100%	2,817	100%
Violent Offenses	12,893	56%	9,202	61%	2,022	52%	608	100%	450	57%	611	22%
Property Offenses	2,408	10%	1,559	10%	370	10%	0	0%	106	14%	373	13%
Public Policy	926	4%	596	4%	178	5%	1	0%	30	4%	121	4%
Weapons	2,145	9%	977	6%	689	18%	0	0%	19	2%	460	16%
Drugs	4,578	20%	2,687	18%	614	16%	2	0%	136	17%	1,139	40%
Not Coded	173	1%	18	0%	0	0%	0	0%	42	5%	113	4%

- Inmates with violent offenses comprise 61% of Male Offenders in Other Facilities, 52% of the Youth Complex, 100% of ADTC, 57% of Edna Mahan, and 22% of Halfway Houses, County Jails, and St. Francis.
- \* Halfway Houses, County Jails, and Central Medical Unit (Saint Francis Hospital).

# **Prison Complex Offenders By Base Offense**

Institution	Total	Violent Offenses	Homicide	Sexual Assault	Assault	Robbery	Kidnap	Other Sex	Other Person	Property	Public Policy	Weapons	Drugs	Not Coded
Bayside	1,162	546	99	24	144	250	3	20	6	166	55	118	277	0
Main	100%	47%	9%	2%	12%	22%	0%	2%	1%	14%	5%	10%	24%	0%
Bayside	684	352	102	0	96	148	2	2	2	95	32	57	148	0
Farm	100%	51%	15%	0%	14%	22%	0%	0%	0%	14%	5%	8%	22%	0%
Bayside	345	104	18	0	27	57	0	2	0	54	25	39	123	0
Ancora	100%	30%	5%	0%	8%	17%	0%	1%	0%	16%	7%	11%	36%	0%
Bayside Total	2,191	1002	219	24	267	455	5	24	8	315	112	214	548	0
	100%	46%	10%	1%	12%	21%	0%	1%	0%	14%	5%	10%	25%	0%
CRAF	282	15	6	0	7	2	0	0	0	110	25	0	132	0
Jones Farm	100%	5%		0%	2%	1%	0%	0%	0%	39%	9%	0%	47%	0%
CRAF	642	231	23	28	59	77	3	39	2	119	35	65	188	4
Reception	100%	36%	4%	4%	9%	12%	0%	6%	0%	19%	5%	10%	29%	1%
CRAF Total	924	246	29	28	66	79	3	39	2	229	60	65	320	4
	100%	27%	3%	3%	7%	9%	0%	4%	0%	25%	6%	7%	35%	0%
East Jersey	1,378	1,215	641	80	65	370	52	3	4	30	16	33	84	0
Main	100%	88%	47%	6%	5%	27%	4%	0%	0%	2%	1%		6%	0%
East Jersey	113	47	1	0	7	38	0	1	0	20	4	9	33	0
Camp	100%	42%	1%	0%	6%	34%	0%	1%	0%	18%	4%	8%	29%	0%
East Jersey	1,491	1,262	642	80	72	408	52	1	4	50	20	42	117	0
Total	1,491	1,262 85%		5%	72 5%	406 27%	3%	4 0%	0%	3%	20 1%		8%	0%
IUlai	100%	00%	43%	5%	5%	21%	3%	U%	0%	3%	170	3%	0%	0%

# **Prison Complex Offenders By Base Offense**

Institution	Total	Violent Offenses	Homicide	Sexual Assault	Assault	Robbery	Kidnap	Other Sex	Other Person	Property	Public Policy	Weapons	Drugs	Not Coded
Midstate	685	387	22	121	69	43	7	112	13	112	33	36	117	0
	100%	56%	3%	18%	10%	6%	1%	16%	2%	16%	5%	5%	17%	0%
NJ State Prison	1,860	1,680	1,144	94	65	306	58	4	9	37	30	31	69	13
	100%	90%	62%	5%	3%		3%	0%	0%		2%	2%	4%	1
Northern	1,886	1,291	427	134	180	482	38	25	5	156	87	101	251	0
Main	100%	68%	23%	7%	10%	26%	2%	1%	0%		5%	5%	13%	_
Northern	536	282	60	12	57	141	1	7	4	60	33	56	105	0
Ad Seg Male	100%	53%	11%	2%	11%	26%	0%	1%	1%	11%	6%	10%	20%	0%
Northern Total	2,422	1,573	487	146	237	623	39	32	9	216	120	157	356	0
	100%	65%	20%	6%	10%	26%	2%	1%	0%		5%	6%	15%	0%
Southern	2,042	741	84	46	241	314	7	42	7	326	101	228	646	0
	100%	36%	4%	2%	12%	15%	0%	2%	0%		5%	11%	32%	0%
South Woods	3,424	2,311	674	341	330	779	62	104	21	274	120	204	514	1
	100%	67%	20%	10%	10%	23%	2%	3%	1%		4%		15%	
Subtotal	15,039	9,202	3,301	880	1,347	3,007	233	361	73	1,559	596	977	2,687	18
Male Offenders in Other Facilities	100%	61%	22%	6%	9%		2%	2%	0%	,	4%		18%	

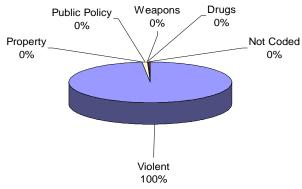
# **Prison Complex Offenders By Base Offense**

Institution	Total	Violent Offenses	Homicide	Sexual Assault	Assault	Robbery	Kidnap	Other Sex	Other Person	Property	Public Policy	Weapons	Drugs	Not Coded
ADTC	611	608	2	522	0	3	14	58	9	0	1	0	2	0
	100%	100%	0%	85%	0%	0%	2%	9%	1%	0%	0%	0%	0%	0%
Subtotal	15,650	9,810	3,303	1,402	1,347	3,010	247	419	82	1,559	597	977	2,689	18
	100%	63%	21%	9%	9%	19%	2%	3%	1%	10%	4%	6%	17%	0%
Mahan - Female	783	450	202	9	84	125	8	20	2	106	30	19	136	42
Prison	100%	57%	26%	1%	11%	16%	1%	3%	0%	14%	4%	2%	17%	5%
<b>Total Prison</b>	16,433	10,260	3,505	1,411	1,431	3,135	255	439	84	1,665	627	996	2,825	60
Complex	100%	62%	21%	9%	9%	19%	2%	3%	1%	10%	4%	6%	17%	0%

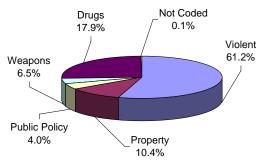
## **ADTC**

## **MALE OFFENDERS IN OTHER FACILITIES**

# **FEMALE OFFENDERS**

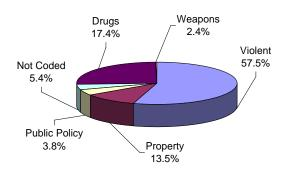


Virtually all offenders at ADTC were committed for violent offenses.



Sixty-one percent (61%) of Male Offenders in Other Facilities were convicted of a violent offense.

Eighteen percent (18%) of all Male Offenders in Other Facilities were convicted of drug offenses.



Violent offenses were the most frequent commitment-offenses at Edna Mahan (57.5%).

Seventeen percent (17%) of female inmates were committed for drug offenses.

# **Youth Complex Offenders By Base Offense**

Institution	Total	Violent Offenses	Homicide	Sexual Assault	Assault	Robbery	Kidnap	Other Sex	Other Person	Property	Public Policy	Weapons	Drugs	Not Coded
Garden State	1,786	1061	150	88	203	552	12	48	8	138	71	279	237	0
	100%	59%	8%	5%	11%	31%	1%	3%	0%	8%	4%	16%	13%	0%
Mountainview	1,043	405	18	11	120	231	3	19	3	138	53	221	226	C
	100%	39%	2%	1%	12%	22%	0%	2%	0%	13%	5%	21%	22%	0%
Wagner	594	333	49	8	86	177	6	3	4	52	24	101	84	C
Main	100%	56%	8%	1%	14%	30%	1%	1%	1%	9%	4%	17%	14%	0%
Wagner	289	162	23	6	43	85	0	4	1	22	21	55	29	0
Ad Seg	100%			2%	15%	29%	0%	1%	0%	8%	7%	19%	10%	0%
Wagner	161	61	8	0	16	35	1	0	1	20	9	33	38	(
Minimum Units	100%	38%	5%	0%	10%	22%	1%	0%	1%	12%	6%	20%	24%	0%
Wagner	1,044	556	80	14	145	297	7	7	6	94	54	189	151	C
Total	100%	53%	8%	1%	14%	28%	1%	1%	1%	9%	5%	18%	14%	0%
Total Youth Complex	3,873	2,022	248	113	468	1,080	22	74	17	370	178	689	614	(
•	100%	52%		3%	12%	•	1%		0%		5%		16%	

# Offenders In Halfway Houses, County Jails, and St. Francis By Base Offense

Institution	Total	Violent Offenses	Homicide	Sexual Assault	Assault	Robbery	Kidnap	Other Sex	Other Person	Property	Public Policy	Weapons	Drugs	Not Coded
Central Medical Unit	9	7	2	1	2	2	0	0	0	1	0	0	1	0
	100%	78%	22%	11%	22%	22%	0%	0%	0%	11%	0%	0%	11%	0%
County Jail	109	2	0	0	1	1	0	0	0	2	0	1	0	104
	100%	2%	0%	0%	1%	1%	0%	0%	0%	2%	0%	1%	0%	95%
Halfway House	2,699	602	59	1	140	381	4	14	3	370	121	459	1,138	9
	100%	22%	2%	0%	5%	14%	0%	1%	0%	14%	4%	17%	42%	0%
Total Halfway Houses,	2,817	611	61	2	143	384	4	14	3	373	121	460	1,139	113
County Jails, St. Francis	100%	22%	2%	0%	5%	14%	0%	0%	0%	13%	4%	16%	40%	4%

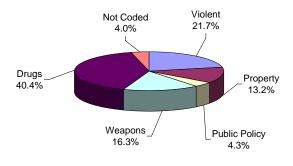
## YOUTH COMPLEX

# Drugs Not Coded 0.0% Weapons 17.8% Public Policy 4.6% Property 9.6%

## Fifty-two percent (52%) of offenders housed in the youth complex were incarcerated for violent offenses.

Sixteen percent (16%) of offenders housed in the youth complex were incarcerated for drug offenses and 9.6% for property offenses.

## HALWAY HOUSES, COUNTY JAILS, ST. FRANCIS



Offenders housed in county jails and halfway houses are less serious offenders than the Male Offenders in Other Facilities (i.e. 21.7% violent offenders vs. 61.2% Male Offenders in Other Facilities with violent offenses).

Forty percent (40%) of offenders housed in Halfway Houses, County Jails, and St. Francis were committed for drug offenses.